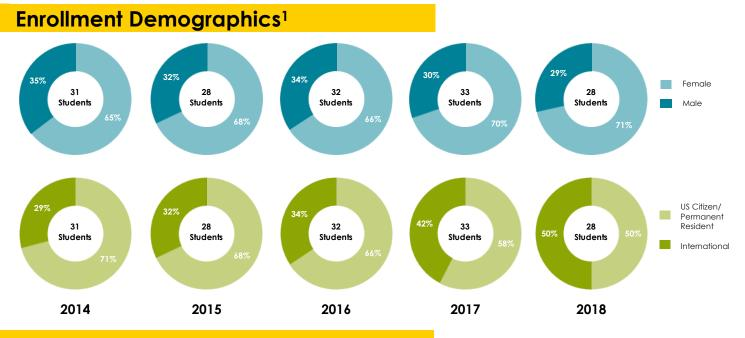


Michigan Technological University Graduate School

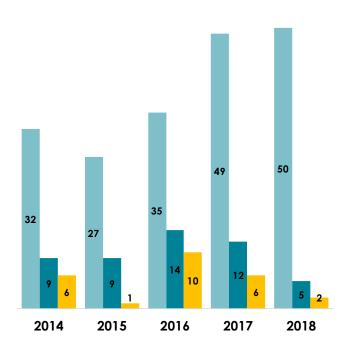
Michigan Technological University Doctoral Programs Rhetoric, Theory and Culture

formerly named Rhetoric and Technical Communication

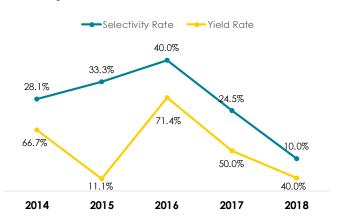


Admissions Admissions Data

Applications Admitted Enrolled



Selectivity² and Yield Rate³



¹Data is suppressed when there are fewer than 6 in a category or 80% or more share the same demographic characteristic.

²Calculated as the percentage of applicants offered admission at Michigan Tech.

³Calculated as the percentage of admitted students who enrolled at Michigan Tech.

All data on this page was collected during the fall semester of the designated year.

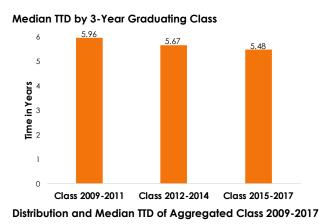


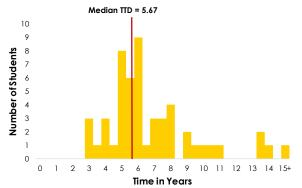
Michigan Technological University Graduate School

Michigan Technological University Doctoral Programs Rhetoric, Theory and Culture

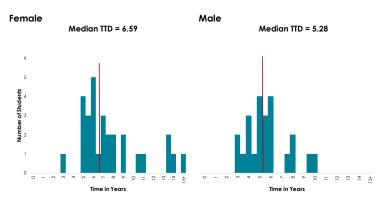
formerly named Rhetoric and Technical Communication

Time To Degree¹



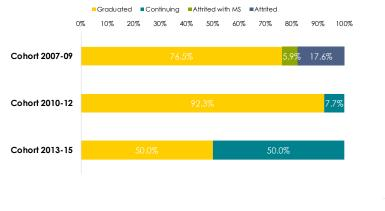


Distribution and Median TTD of Aggregated Class 2009-2017 by Demographic

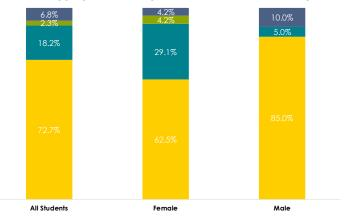


Completion Rate¹

Outcome by 3-Year Entering Cohorts



Outcome of Aggregated Entering Cohorts 2007-2015 by Demographic



¹Data is suppressed when there are fewer than 6 in a category or 80% or more share the same demographic characteristic.



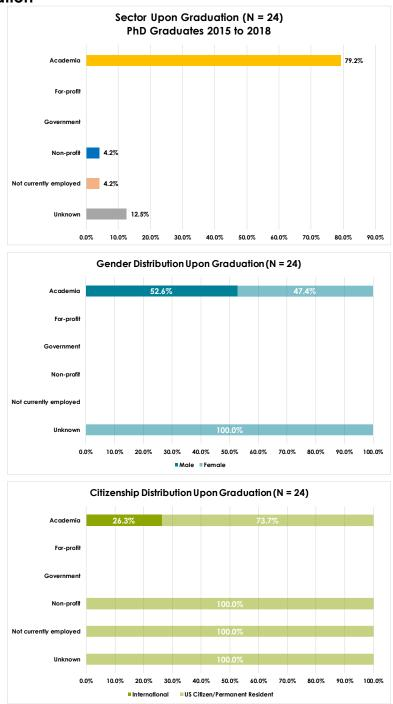
Michigan Technological University Graduate School

Michigan Technological University Doctoral Programs Rhetoric, Theory and Culture

formerly named Rhetoric and Technical Communication

Career Outcomes by Sector¹

First Position after Graduation



¹Data is suppressed when there are fewer than 6 in a category or 80% or more share the same demographic characteristic.



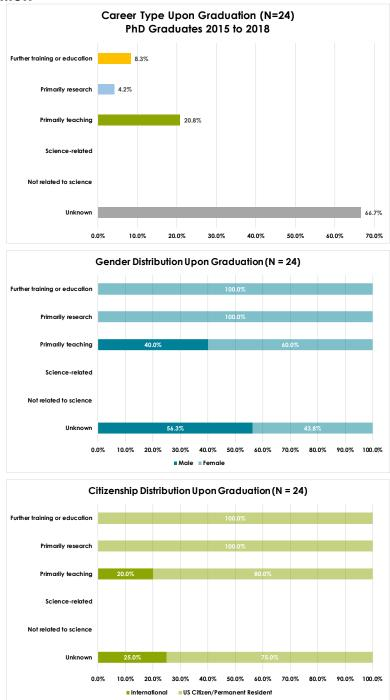
Michigan Technological University Graduate School

Michigan Technological University Doctoral Programs Rhetoric, Theory and Culture

formerly named Rhetoric and Technical Communication

Career Outcomes by Career Type¹

First Position after Graduation



¹Data is suppressed when there are fewer than 6 in a category or 80% or more share the same demographic characteristic.